JAXPETY

User Manual

JAXPETY





JAXPETY

JAXPETY

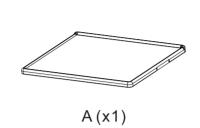
You need

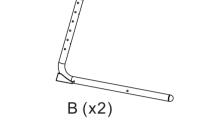
1 person is needed



Technical Specifications	
Brand	JAXPETY
Size	520X400X710MM

Hardware List





(optional)



C (x1)

D (x1)

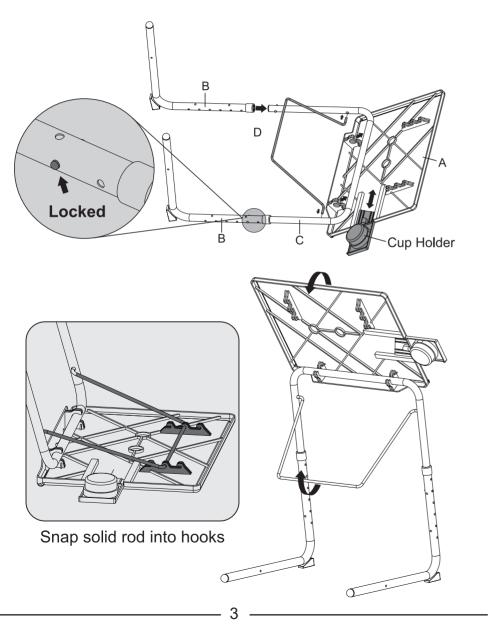


2 -

PRODUCT ASSEMBLY

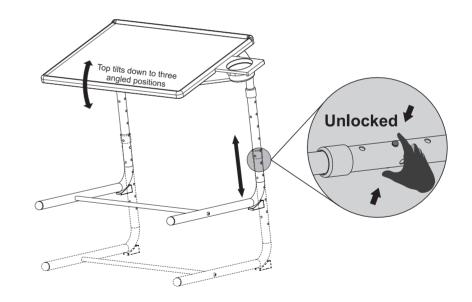
Check the package contents before getting started !





PRODUCT ASSEMBLY

STEP 2 Angle & Height Adjustment

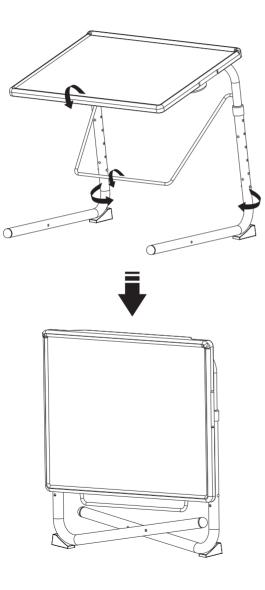


4

JAXPETY

PRODUCT ASSEMBLY

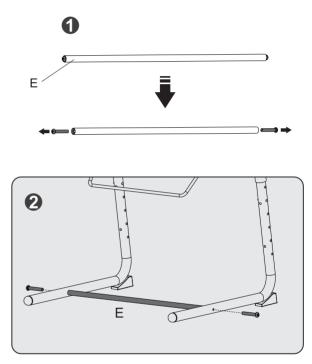
STEP 3 Fold For Easy Storage



PRODUCT ASSEMBLY

STEP 4 Foot Enhancement (Optional)

Assemble Part E to make TV TRAY foot more stable



Disassemble Part E if you want to fold the TV TRAY.

CAUTION!

HNTT IS NOT DESIGNED FOR ANYONE TO STAND ON, SIT ON, OR CHANGE BABIES ON.

THE MANUFACTURER SHALL NOT BE RESPONSIBLE FOR ANY INJURIES CAUSED BY USING HNTT FOR THESE PURPOSES.

JAXPETY